

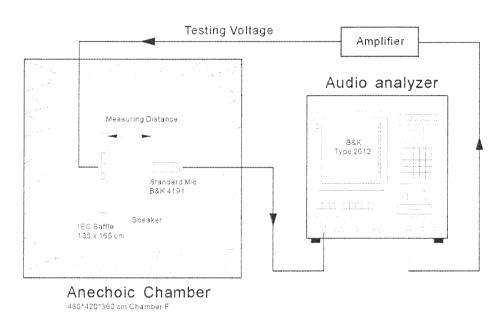
International Components Corporation 215 McCormick Drive, Bohemia, NY 11716

Tel: 631-952-9595 Fax: 631-952-9597 www.icc107.com

		Tel: 631-952-9595 Fax: 631-952-9597 www.icc107.com
1	MODEL:	SR50X10VN
2	Dimension & Weight	Outer Diameter 25 * 12 mm
		Baffle Opening 24.2 * 11.2 mm
		Height Refer to drawing Weight 2.8 Grams
3	Magnet	Materials Rare Earth Size Φ6.5X1.5 mm
4	DC Resistance	8 Ω ± 15 %, On Ohm Meter
5	Power Rating	Normal 2 Watts Maxim 2.3 Watts Sine Wave.
		Normal Watts Maxim Watts Square Wave.
6	Resonant Frequency	1000 ± 20 % Hz.
7	Output Sound Pressure	75 ± 3 db/ 1.0 Watt. 1.0 Meter
	Level (S.P.L.)	Average at 800, 1000, 1200, 1500, Hz.
8	Frequency Range	FO ~ 20000 Hz. Average SPL - 10 db.
9	Distortion	10 % Maximum At 1000 Hz. 1.0 W.
10	Abnormal Sound test	Must be Normal Tested By 4.0 Volts. Sine Wave.
11	Load Test	Pink noise with HPF(High Pass Filter 235HZ-3db/Oct)4.0Volts(RMS.)96hours
12	Polarity	Diaphragm shall move Forward while Apply a Positive DC Signal to the "+" or "Marked "Terminal.
Abo	ove Measuring condition unde	er temperature: 15~35°C R.H. 25 ~75%. According to standard GB/T9396-1996
Ме	chanical and vibration te	st
13	High Temperature	+ 60 ± 2 °C Humidity Random for 96 Hours.
14	Low Temperature	− 25 ± 2 °C Humidity Random for 96 Hours.
15	Humidity	+ 40 ± 2 °C Relative Humidity (RH) 90 ~ 95 % 96 Hours.
16	Vibration	Frequency 30 ± 15 Hz, Amplitude 1.5 mm for 3 Hours.
17	Drop test	75 CM free falling on Concrete floor, 10 times.
After test leave speakers at room temperature for 1 hour, SPL shall not deviate by \pm 3 db from pre-test		
Measurement, and meet above spec. item 6. 7 . 8. 9. 10.		
18	Temperature Cycle test	- 25 ~ + 60 °C 4 Cycles Temperature tests. (GB5170.18-87)
	er test leave speakers at room asurement, and meet above s	n temperature for 1 hour, SPL shall not deviate by \pm 3 db from pre-test spec. item 6. 7. 8. 9. 10.
	ילי	ease refer 'ය rext pages 'ග more telailed 'esting metrod.

- 1. Characteristics measured according to standard GB/T 9396-1996
 - 1.1 Except other specified, measuring are under Temperature 15~35°C R.H. 25 ~75%
 - 1.2. Judgement condition Temperature 20 ±2 R.H. 63~67%
 - 1.3 .Product shelf life is valid for 12 months only.

2. Output Sound Pressure Level (S.P.L.) and distortion testing setup



3.

3.1 High Temperature: GB2423.2-81

Environment & Mechanical test:

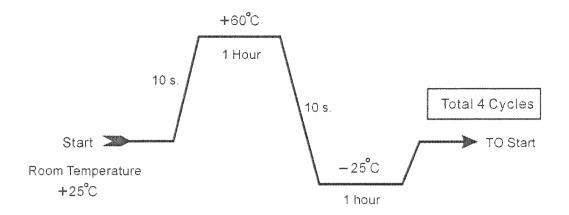
After exposure the speaker in the + 60 ± 2 °C chamber for 96 hours, then leave the speaker at room temperature for 1 hour, the SPL should not deviate by \pm 3 db, and resonant frequency should not deviate by \pm 50 Hz, compare with pre-test measurement.

3.2 Low Temperature: GB2423.1-81

After exposure the speaker in the -25 ± 2 °C chamber for 96 hours, then leave the speaker at room temperature for 1 hour, the SPL should not deviate by \pm 3 db, and resonant frequency should not deviate by \pm 50 Hz, compare with pre-test measurement.

3.3 Temperature cycle: GB5170.18-87

After exposure the speaker in the chamber, temperature cycle setting as below shows, SPL should not deviate by \pm 4 db, and resonant frequency should not deviate by \pm 80 Hz, compare with pre-test measurement.



3.4 Humidity: GB5170.18-87

After exposure the speaker in the \pm 40±2 °C, relative humidity 90% ~ 95% chamber for 96 hours, then leave the speaker at room temperature for 6 hours, the SPL should not deviate by \pm 3 db, and resonant frequency should not deviate by \pm 50 Hz, compare with pre-test measurement.

3.5 Vibration: GB11606.8-89

Frequency 30 ± 15 Hz, Amplitude 1.5 mm for 3 Hours. After test, SPL shall not deviate by ±3 db from pre-test measurement,

3.6 Load test: GB/T 9396-1996

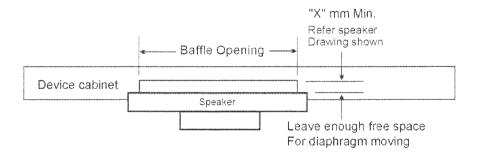
Speaker should not fail after apply $20 \sim 20 \text{K}$ Hz Pink noise with HPF rated power input (RMS), 96 hours. After test, SPL shall not deviate by ± 3 db from pre-test measurement,

3.7 Drop test: GB2423, 8-81

75 cm free falling on concrete floor, 10 times. After test, SPL shall not deviate by ± 3 db from pre-test measurement,

4. Mounting precaution

In order to keep speaker work normally, there shall leave enough free space for diaphragm moving, minimum distance required is marked in speaker mechanical drawing.



5. Measuring & standard referenced

Abstract from GB/T 9396-1996 and IEC 268-5:1989 methods of measurement for main characteristics of loud speakers.

5.1 Rated sine voltage.

It is stipulated by manufacturer, sine signal voltage that make speaker work continuously in rated frequency range, but the speaker wouldn't be damaged heartily or mechanically. The persist time of the voltage is 1 hour.

5.2 The rated sine power.

The rated sine power is corresponding with the rated sine voltage, its definition is U_s^2/R , Us indicates the rated sin voltage, R indicates the rated impedance.

5.3 The rated noise power.

The rated noise power is corresponding with the rated noise voltage, its definition is U_n^2/R , Un indicates the rated noise voltage, R indicates the rated impedance.



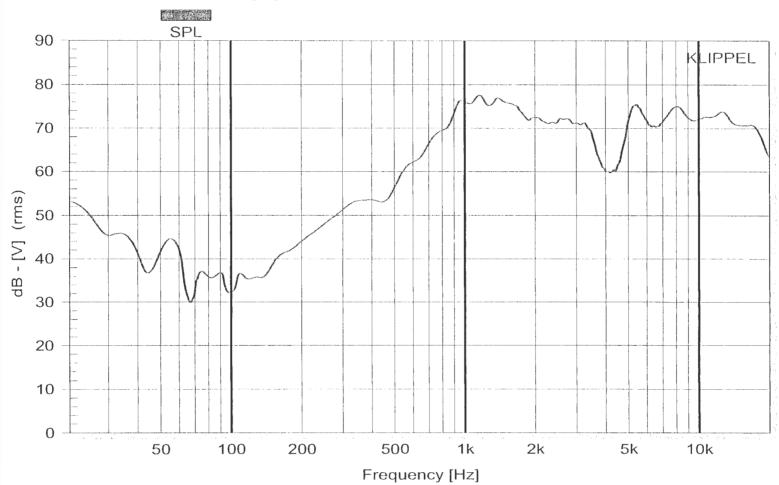
International Components Corporation

215 McCormick Drive, Bohemia, NY 11716
Tel: 631-952-9595 Fax: 631-952-9597 www.icc107.com

SR50X10VN

Measurement Condition:

VOL:2.83V[1W] DIS:1.0M



Test date: 12/06/07 time: 15:30:27 Username

